

MIL-DTL-16377/X

900 Series

Single Foundation

Overhead Lighting

Surface Mount

Flush Mount

10W-30W

PRODUCT SPECIFICATION

Overhead Lighting

900 Series

The 900 Series is a single foundation watertight LED luminaire designed for general purpose naval lighting in wet maritime environments. Available with a 5-hour EM (NEALS) battery system.

Mounting

Mounts to ceiling surface or flushed within them. Legacy dual foundation mounting available for M16377/8, M16377/11 and M16377/12.

Light Source

One LED array, powered by 120V 60Hz drivers, provides 10W-30W of solid state illumination.

901 series - 10W M16377/8 SYM 331.1 Lumen output

902 series - 20W M16377/11 SYM 77.4 Lumen output

903 series - 30W M16377/12 SYM 333.1 Lumen output

0.187 in. thick white diffusing lens.

Housing

Die cast aluminum.

Finish

Polyester powder-coated after phosphate pretreatment for superior adhesion and corrosion resistance.

Weight

901-902 series

5 lbs. 14 oz.(standard model), 6 lbs. 4 oz. (EM model) without cable

903 series

6 lbs. 7 oz. (standard model) 6 lbs. 13 oz. (EM model) without cable

Supplied with 10 ft. of low smoke cable.

Certifications

First Article Qualified.

IP67 rated. USCG ABS approved.

Contact factory for additional options.

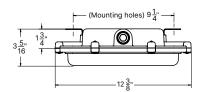
PR

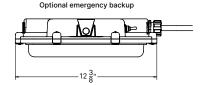
PNV

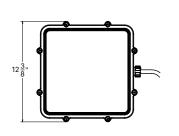
Pure Red no white

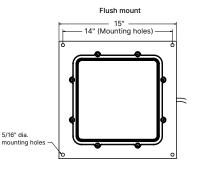
Pure Night Vision no white

















					RATED	MADE IN USA	•
SERIE	S one	two t	hree four	f -	ive		
one F	Mounting Flush mount	three	e Wattage	four S	Switch option(s) One DPST switch		
two R	LED Color Array Red/White	5 10 15	5 Watts 10 Watts 15 Watts	five EM	Options NEALS emergency bat	tery backup	
NV	Night Vision/White		NV Only	LC	Less Cable		

8 Watts

16 Watts

24 Watts

Modifications are available to meet custom requirements. Specifications and dimensions are subject to change without notice.

8

16

24



MIL-DTL-16377/X

900-LED Series

Single Foundation

Overhead Lighting

Surface Mount

Flush Mount 10W-30W LED

PRODUCT SPECIFICATION

Replacement Item	L.C. Doane Number		
LED Array (White Only)	L-LW96		
LED Array (White Only), EM	L-LW96-EM		
LED Array (White-Red)	L-LW96-R24		
LED Array (White-Red), EM	L-LW96-R24-EM		
LED Array (White-Nvis Cyan)	L-LW96-NV15		
LED Array (White-Nvis Cyan), EM	L-LW96-NV15-EM		
Driver, Non-EM	P-900		
Driver, EM	P-904		
Window Assembly	B-3212		
Shockmount Assembly	B-3210-A		
Emergency Battery Pack	P-3083		